

# **Nuventive Solutions User Guide**

# **For Academic Programs**

# Table of Contents

Section 1: Accessing Nuventive Improvement	4
Logging In	4
User Access	4
Section 2: New Features	5
Customized Home Page	5
Right-Side Panel	5
Section 3: Selecting Desired Unit	7
Section 4: Home	8
Report Status	8
Results Details	10
MAP Scores	12
Right-Side Panel Documents	12
Section 5: Program Information	13
Program Information	14
Program Information Personnel	
	14
Personnel	14 15
Personnel Section 6: Student Learning Outcomes	14 15 16
Personnel Section 6: Student Learning Outcomes SLO Assessment Plan & Results	14 15 16 16
Personnel Section 6: Student Learning Outcomes SLO Assessment Plan & Results Outcomes	14 15 16 16 18
Personnel Section 6: Student Learning Outcomes SLO Assessment Plan & Results Outcomes Results & Analysis	14 15 16 16 18 20
Personnel Section 6: Student Learning Outcomes SLO Assessment Plan & Results Outcomes Results & Analysis Results	14 15 16 16 18 20 21
Personnel Section 6: Student Learning Outcomes SLO Assessment Plan & Results Outcomes Results & Analysis Results Use of Results	14 15 16 18 20 21 23
Personnel Section 6: Student Learning Outcomes SLO Assessment Plan & Results Outcomes Results & Analysis Results Use of Results Right-Side Panel Documents	14 15 16 18 20 21 23 23
Personnel Section 6: Student Learning Outcomes SLO Assessment Plan & Results Outcomes Results & Analysis Results Use of Results Right-Side Panel Documents SLO Review and Feedback	14 15 16 18 20 21 23 23 23

Outcomes	25
Results & Analysis	27
Results	29
Use of Results	
Right-Side Panel Documents	31
PO Review and Feedback	32
Right-Side Panel Documents	32
Section 8: Reports	33
Right-Side Panel Documents	33
Section 9: Document Library	34

## **System Overview**


Nuventive Improve Premiere Platform is an assessment and planning system developed to collect and share assessment data. It is designed to overcome common obstacles and close the loop between planning and action. The system facilitates assessment plans and results in data collection, review, and management. It provides formatted reports that address critical aspects of the assessment cycle.

## Section 1: Accessing Nuventive Improvement

## Logging In

There are two ways to access Nuventive Improvement:

- 1. Visit: <u>http://solutions.nuventive.com</u>.
  - The screen below will appear. Click on "Sign in" on the top right of the page. Enter your AD Username and Password (the Username is your email without @fiu.edu).



- 2. Visit <u>tracdat.fiu.edu</u>. This is the Institutional Effectiveness team's Assessment Hub.
  - Scroll down and click on Submit Data to navigate to the Nuventive Improvement platform.



#### User Access

- **Returning users:** Enter your AD Username and Password (the Username is your email without @fiu.edu).
- Add and/or remove users: <a href="https://airtable.com/app3SmT0yoAqjDoz2/shr3FgpkxWElzNJfe">https://airtable.com/app3SmT0yoAqjDoz2/shr3FgpkxWElzNJfe</a>

## Section 2: New Features

## Customized Home Page

The newly customized Home Page provides completion data for the assessment report selected, per outcome, per required field, and per reporting period. This makes it easier to identify which required components for a particular reporting period are missing to be entered. It also provides trend analyses on scores received from the Metric of Assessment Performance (MAP), the Institutional Effectiveness' tool to evaluate assessment reports. Refer to Section 4 for further details on the Home Page.

N	Nuventive S	olutions			Nuv	entive Improve	ment Platform	Premier Ec	lition	
≡	Program - CAR	TA Architecture (M.Ar	ch)							~
	N 📡	luventive	Improve	Analytics	6	Report Stat Data is refreshed overni				Data Last Upda 8/29/2023 2:09:0
	Pro	ogram - CAR	TA Archited	ture (M.Arc	h)	Reporting Period 2019 - 2020	2020 - 2021	2021 - 2022	2022 - 2023	2023 - 2024
							= Item Complete	🛑 = Item Incomp	lete 🛑 = Not Requ	ired
	Studer	nt Learning Outo	comes Rep	porting Period	Results & An	alysis Use of Results	Follow-Ups to P Years' Use of R		nce of Implementat ious Years' Use of Re	
			201	9 - 2020	0	_	_		_	
			202	20 - 2021			•		•	
			202	21 - 2022		_	-		-	
							= Item Complete	= Item Incomp	lete 💻 = Not Requ	ired
	Pro	ogram Outcome	es Rep	oorting Period	Results & An	alysis Use of Results	Follow-Ups to P Years' Use of F		ence of Implementat vious Years' Use of R	
			201	9 - 2020		_	-		-	
			202	20 - 2021			•		•	
			202	21 - 2022	$\bigcirc$	-	-		-	
d D	Report Status	Results Details	MAP Scores							

## **Right-Side Panel**

The right-side panel provides relevant resources and reports (e.g., links to generating assessment reports) for each section of the system.

8	Nuventive Solutions		٢	luventive Improve	ment Platform Premier E	dition			Welcome, vmgarcia@flu.edul Sign
	Program - CARTA Architecture (M.Arch)							<b>~</b>	
	Nuventive. Impr	ove Analytics	s F	Report Statu ata is refreshed overnigh			Data Last Updated 8/29/2023 2:09:03 AM	Î	÷
	Program - CARTA Arc	hitecture (M.Arc		porting Period 2019 - 2020	2020 - 2021 2021 - 20	022 2022 - 2023	2023 - 2024	- 1	
					🔵 = Item Complete 🛛 🔴 = Iter	m Incomplete 🛛 = Not Req	uired	- 1	<u>o</u> oo
	Student Learning Outcomes	Reporting Period	Results & Analys	s Use of Results	Follow-Ups to Previous Years' Use of Results	Evidence of Implementa Previous Years' Use of F		- 1	SLO Assessment Plan (Graduate)
		2019 - 2020		-	-	-		- 1	
		2020 - 2021	•		•	•			
		2021 - 2022							PO Assessment Plan (Graduate)
					🔵 = Item Complete 🛛 🔴 = Iter	m Incomplete 🛛 💻 = Not Req	uired		
	Program Outcomes	Reporting Period	Results & Analys	is Use of Results	Follow-Ups to Previous Years' Use of Results	Evidence of Implementa Previous Years' Use of		- 1	
		2019 - 2020	•	-	-	-			
		2020 - 2021	•		•	•			
		2021 - 2022		-	-	-		- 1	SLO Assessment Report (Gradua
4 D	Report Status Results Details MAP Scores								REPORT

To access this panel, use any of the four icons on the right side of the page, which allow for size customization.

Nuventive Solutions	N	ventive Improvement F	Platform Premi <u>er E</u>	dition	Welco	ome, vmgarcia@fiu.edu!	Sign out
Program - CARTA Architecture (M.Arch)				~			
Nuventive. Impro	ove Analytics	Report Status Data is refreshed overnight			Data Last Updated 9/12/2023 2:08:07 AM		₹
Program - CARTA Arcl	hitecture (M.Arch)		020 - 2021 2021 - 20		023 - 2024		
Student Learning Outcomes	Reporting Period Results & A	_	= Item Complete = Item	Evidence of Implementation of	. 1	000	
student Learning outcomes	·····		ears' Use of Results	Previous Years' Use of Results		SLO Assessment Plan (G	
	2019 - 2020	-	-	-		SLO Assessment Plan (G	raduate)
	2020 - 2021		•	•			
	2021 - 2022	-	-	-		PLAN	
	2022 - 2023						
	2023 - 2024						
				n Incomplete 🛛 = Not Required		PO Assessment Plan (Gr	aduate)
Program Outcomes	Reporting Period Results & A		ollow-Ups to Previous Years' Use of Results	Evidence of Implementation of Previous Years' Use of Results			
	2019 - 2020	-	-	-			- I
	2020 - 2021					REPORT	
	2021 - 2022	-	-	-			
	2022 - 2023						
	2023 - 2024						
						SLO Assessment Report	(Gradua
							(010000
						REPORT	1
Report Status     Results Details	MAP Scores				-		
						•===•	

Each section of this guide will discuss any relevant documents within the right-side panel, if applicable.

# Section 3: Selecting Desired Unit

After logging in, a drop-down box will appear at the top center of the screen. Use this box to select the appropriate Academic unit.

🔰 Nuventive			Nuv	entive Improver	ment Platform Premier 8	Edition	
Program - C	CARTA Architecture (M.Arch)						
	Nuventive. Impro	ove Analytics		port Statu s refreshed overnight	Data Last Updated 8/29/2023 2:09:03 AM		
			Reporti	ing Period			
	Program - CARTA Arch	nitecture (M.Arch)		2019 - 2020	2020 - 2021 2021 -	2022 2022 - 2023	2023 - 2024
					🔵 = Item Complete 🛛 🔴 = It	tem Incomplete 🛛 = Not Required	
	Student Learning Outcomes	Reporting Period Res	sults & Analysis	Use of Results	Follow-Ups to Previous Years' Use of Results	Evidence of Implementation Previous Years' Use of Result	
		2019 - 2020		-	-	-	
		2020 - 2021 2021 - 2022	•	-	-	-	
				~	-		
				~	-		_
	Program Outcomes	2021 - 2022	•	~	-	-	
	Program Outcomes	2021 - 2022	•	-	- Item Complete     - Item Complete     - Item Complete	tem Incomplete = Not Required Evidence of Implementation	
	Program Outcomes	2021 - 2022 Reporting Period Res	•	Use of Results	<ul> <li>Item Complete</li> <li>Item Com</li></ul>	tem incomplete = Not Required Evidence of Implementation Previous Years' Use of Result	

Once the unit is selected, the hamburger icon on the top, left side of the page, is used to navigate through the components of the academic unit's assessment report.

Program - CARTA Architecture (M.Arch	h)						<b>~</b>
Nuventive. Impr	ove Analytic		eport Statu				Data Last U 9/12/2023 2:0
	5	Data	is refreshed overnight				
			rting Period				
Program - CARTA Architecture (M.Arc		ch)	2019 - 2020	2020 - 2021	2021 - 2022	2022 - 2023	2023 - 2024
				= Item Complete	= item incor	mplete 💻 = Not R	equired
Student Learning Outcomes	Reporting Period	Results & Analysis	Use of Results	Follow-Ups to Pi Years' Use of Ri		dence of Implemen evious Years' Use of	
	2019 - 2020	0	-	-		_	
	2020 - 2021					•	
	2021 - 2022		-	-		-	
	2022 2022						
	2022 - 2023						
	2022 - 2023 2023 - 2024	ĕ					
				= Item Complete	e item incor	mplete 💻 = Not R	equired
Program Outcomes			Use of Results	Eltem Complete Follow-Ups to P Years' Use of R	Previous Evi	mplete = Not R idence of Implemen evious Years' Use o	itation of
Program Outcomes	2023 - 2024	•	Use of Results	Follow-Ups to P	Previous Evi	idence of Implemen	itation of
Program Outcomes	2023 - 2024 Reporting Period	Results & Analysis		Follow-Ups to P Years' Use of R	Previous Evi	idence of Implemen evious Years' Use o	itation of
Program Outcomes	2023 - 2024 Reporting Period 2019 - 2020	Results & Analysis		Follow-Ups to P Years' Use of R	Previous Evi	idence of Implemen evious Years' Use o	itation of
Program Outcomes	2023 - 2024 Reporting Period 2019 - 2020 2020 - 2021	Results & Analysis		Follow-Ups to P Years' Use of R	Previous Evi	idence of Implemen evious Years' Use o	itation of

## Section 4: Home

The Home screen contains three tabs: Report Status, Results Details, and MAP Scores.

	Nuventive S	Solutions		٩	luventive Improve	ment Platform Pro	emier Edition			
≡	Program - CAR	RTA Architecture (M.Arch)								
	Í	🔰 Nuventive. Impr	ove Analytic	s f	Report Status Data is refreshed overnight					
					porting Period					
		Program - CARTA Arc	hitecture (M.Ard	ch)	2019 - 2020	2020 - 2021	2021 - 2022	2022 - 2023	2023 - 2024	
						= Item Complete	= Item Incomplete	= Not Requ	ired	
		Student Learning Outcomes	Reporting Period	Results & Analys	is Use of Results	Follow-Ups to Pre Years' Use of Re		e of Implementat s Years' Use of Re		
			2019 - 2020	•	_	_		-		
			2020 - 2021	•		•		•		
			2021 - 2022	$\bigcirc$	-	-		-		
	-					= item Complete	e item incomplete	= Not Requ	ired	
		Program Outcomes	Reporting Period	Results & Analys	is Use of Results	Follow-Ups to Pri Years' Use of Re		e of Implementat us Years' Use of R		
			2019 - 2020		-	-		-		
			2020 - 2021	•		•				
			2021 - 2022		-	_		-		
d D	Report Status	Results Details MAP Scores								

#### **Report Status**

The Report Status tab displays information on submitted, pending, and/or not required fields per reporting period for the overall assessment report. The table provided breaks down the fields (i.e., components) of an assessment report (e.g., Results, Use of Results, etc.) and indicates when each are due for each reporting period. This table is used to determine whether all required fields of the overall assessment report have been submitted for a reporting period.

Nuventive Solutions Program - CARTA Architecture (M.Arch)		Nuv	entive Improveme	ent Platform Pre	emier Edition		
Nuventive. Impre	<b>Nuventive</b> . Improve Analytics						Data Last Updat 9/12/2023 2:08:07
			Reporting Period				
Program - CARTA Architecture (M.Arch)			2019 - 2020	2020 - 2021	2021 - 2022	2022 - 2023	2023 - 2024
				= Item Complete	🛑 = item incomp	lete 💻 = Not Requ	ired
Student Learning Outcomes	Reporting Period	Results & Ana	alysis Use of Results	Follow-Ups to Pr Years' Use of Re		nce of Implementati ous Years' Use of Re	
	2019 - 2020	•	_	_		-	
	2020 - 2021			•		•	
	2021 - 2022	$\bigcirc$	-	-		-	
	2022 - 2023	•					
	2023 - 2024						
				= Item Complete	e item incomp	ete 💻 = Not Requ	ired
Program Outcomes	Reporting Period	Results & An	alysis Use of Results	Follow-Ups to Pr Years' Use of Re		nce of Implementat ious Years' Use of Re	
	2019 - 2020	0	_	_		-	
	2020 - 2021			•		•	
	2021 - 2022		-	-		-	
	2022 - 2023						
	2023 - 2024	•					

To identify which fields of the overall assessment report are complete, pending, and/or not required for a reporting period, refer to the legend provided.

Nuventive Solutions		Nuv	entive Improveme	ent Platform Pren	nier Edition		١
Program - CARTA Architecture (M.Arch	)					~	
Nuventive. Impre	ove Analytic	S	Report Statu Data is refreshed overnigh				Data Last Updated 9/12/2023 2:08:07 A
Program - CARTA Arc	ch)	Reporting Period 2019 - 2020	2020 - 2021	2021 - 2022	2022 - 2023 2	023 - 2024	
				= Item Complete	= Item Incomplete	💻 = Not Required	
Student Learning Outcomes	Reporting Period	Results & An	alysis Use of Results	Follow-Ups to Previ Years' Use of Resu		of Implementation of Years' Use of Results	
	2019 - 2020	0	_			-	-
	2020 - 2021			•			
	2021 - 2022	$\bigcirc$	-	-		-	
	2022 - 2023	•					
	2023 - 2024						
				= Item Complete	= Item Incomplete	= Not Required	
Program Outcomes	Reporting Period	Results & An	alysis Use of Results	Follow-Ups to Prev Years' Use of Resu		of Implementation o Years' Use of Results	
	2019 - 2020		_	_		-	-
	2020 - 2021	Ó					
	2021 - 2022		-	-		-	
	2022 - 2023	•					
	2023 - 2024	•					

To view a single reporting period, use the filters at the top of the page.

Nuventive Solutions		Nuventi	ive Improveme	ent Platform Premier	Edition	W
Program - CARTA Architecture (M.Arch)						~
Nuventive. Impre	<b>Vuventive</b> . Improve Analytics			IS		Data Last Updated 9/12/2023 2:08:07 AM
Program - CARTA Arc	hitecture (M.Arch)	Rep	orting Period 2019 - 2020	2020 - 2021 2021	- 2022 2022 - 2023	2023 - 2024
				🔵 = Item Complete 🛛 🔴 =	Item Incomplete 🛛 🔲 = Not Requir	ed
Student Learning Outcomes	Reporting Period Resu	ults & Analysis	Use of Results	Follow-Ups to Previous Years' Use of Results	Evidence of Implementation Previous Years' Use of Res	
	2019 - 2020	•		-	_	
	2020 - 2021			•	•	
	2021 - 2022		-	-	-	
	2022 - 2023	•				
	2023 - 2024					
				🔵 = Item Complete 🛛 🛑 =	Item Incomplete 🛛 = Not Requir	ed
Program Outcomes	Reporting Period Resu	ults & Analysis	Use of Results	Follow-Ups to Previous Years' Use of Results	Evidence of Implementation Previous Years' Use of Res	
	2019 - 2020	0	_	_	_	
	2020 - 2021					
	2021 - 2022		_	-	_	
	2022 - 2023					
	2023 - 2024					

If a field for a reporting period is marked as incomplete (i.e., shows the red circle), use the next tab, Results Details, to identify exactly which outcome(s) are missing to have this field completed. If there are green circles across all fields, or the "Not Required" yellow dash, for a reporting period, then all required fields have been submitted.

**NOTE:** The green circles only indicate required fields have been submitted. The quality of the data submitted will still be reviewed by the Institutional Effectiveness team and the program/department/unit may be contacted to address feedback.

## **Results Details**

The Results Details tab displays information on submitted, pending, and/or not required fields per reporting period AND per outcome of the assessment report (i.e., it indicates which fields are submitted, pending, and/or not required for *each* outcome within the report). **This table is used to determine which fields of a particular outcome are missing.** 

Nuventive Solutions		Nuventive Improvement Platform F	Premier Edition	n		
Program - CARTA Architecture (M.Arch)					<b>~</b>	
🔰 Nuventive. Impro	ove Analytics	Assessment Overview	,			Data Last Upda 9/12/2023 2:08:0
Program - CARTA Arch	nitecture (M.Arch)		Reporting Period 2019 - 2020	2020 - 2021 - 2021 2022	2022 - 2023	2023 - 2024
			= Item Complete	🔵 = item Inco	mplete 🗧	= Not Requir
Student Learning Outcomes	Student Learning Outcome	Instrument F	Results & Analysis	Use of Results	Follow-U	p Evidenc
	Knowledge Acquisition	Rubric	•	•	_	_
All SLO Items Complete	Communication Skills	Rubric	•		-	-
•	Critical Thinking	Rubric	•		-	-
	Technology Integration	Rubric	•		-	-
SLO Review and Feedback Status	Creative Expression	Rubric			-	-
			= Item Complete	= Item Inco	mplete 🗧	= Not Requ
Program Outcomes	Program Outcome	Assessment Instrument F	Results & Analysis	Use of Results	Follow-U	p Evideno
	Graduation	Database	•	•	-	_
All PO Items Complete	Retention	Database			-	-
	Recognition	Tracking Log			-	-

Use the Reporting Period filter to look at a single reporting period:

Vuventive Solutions		Nuventive Improvement Platform P	Premier Edition			W
Program - CARTA Architecture (M.Arch)					~	
Nuventive. Impro	ove Analytics	Assessment Overview				Data Last Updated 9/12/2023 2:08:07 AM
Program - CARTA Arch	nitecture (M.Arch)			020 - 2021 - 2021 2022	2022 - 2023 mplete	2023 - 2024 = Not Required
Student Learning Outcomes	Student Learning Outcome	Instrument R	esults & Analysis	Use of Results	Follow-Up	Evidence
	Knowledge Acquisition	Rubric	•	•	_	
All SLO Items Complete	Communication Skills	Rubric		•	-	-
	Critical Thinking	Rubric	•	•	-	-
_	Technology Integration	Rubric			-	-
SLO Review and Feedback Status	Creative Expression	Rubric			-	-
			= Item Complete	🛑 = Item Incor	mplete 💻	= Not Required
	Program Outcome	Assessment Instrument R	esults & Analysis	Use of Results	Follow-Ur	Evidence
Program Outcomes	Program Outcome				. ener of	
Program Outcomes	Graduation	Database		•	_	_
Program Outcomes All PO Items Complete						-

#### **MAP** Scores

The Metric of Assessment Performance (MAP) is the tool/rubric the Institutional Effectiveness team utilizes to evaluate assessment reports. This tab provides scores earned per component of the MAP, including a visual trend analysis, and access to the feedback provided by the reviewer.

Nuventive Solutions		Ν	luventiv	e Impro	vement Platf	form Premier Edition	We
Program - Sample (Undergraduate)							·
Nuventive. Improv	Nuventive. Improve Analytics			AP Sc is refreshed		Feedback Review	Data Last Updated 9/12/2023 2:08:07 AM
Program - Sample	e (Undergrad	uate)					
Student Learning Outcomes	Review Year	Outcome	Method	Results	Use of Results	Outcome  Method  Results	Use of Results
	2022 - 2023	2.33	1.75	2.50	1.75	2.50	
Review Year Overall Average MAP Score	2023 - 2024	2.00	2.00	2.00	2.50	2.33	2.50
2022 - 2023 2.00							
2022 - 2023 2.00							2.00
						1.75	2.00
						1.75	
						2022 - 2023	2023 - 2024
Program Outcomes	Review Year 2022 - 2023	Outcome 2.00	Method	Results	Use of Results	Outcome OMethod OResults (	Use of Results
Review Year Overall Average MAP Score	2023 - 2024	2.33	1.50	1.00	2.00	2.50	2.33
						2.25	2.55
2022 - 2023 2.15							
2023 - 2024 1.77						2.00	2.00
						1.50	1.50
						2022 - 2023	1.00 2023 - 2024
						2022 - 2023	2023 - 2024

## **Right-Side Panel Documents**

The right-side panel of the Home screen contains links to six documents:

- 1. *SLO Assessment Plan*: Report that includes outcomes and methods. This report does not include results.
- 2. *PO Assessment Plan*: Report that includes outcomes and methods. This report does not include results
- 3. *SLO Assessment Report*: This is a complete assessment report. Includes all outcomes, methods, results, use of results for improvement, and follow-ups, if applicable. A filter for Reporting Period is available when generating the report.
- 4. *PO Assessment Report*: This is a complete assessment report. Includes all outcomes, methods, results, use of results for improvement, and follow-ups, if applicable. A filter for Reporting Period is available when generating the report.
- 5. *SLO & PO Assessment Report*: Complete SLO and PO report combined (outcomes, methods, results, and improvement actions).
- 6. *MAP Score Report Program*: Completed MAP report, including feedback, per review year.

# Section 5: Program Information

To view Program Information, click on the hamburger menu icon at the top left of the page.

Vuventive Solutions				Nuventive Improv	ement Platform F	Premier Edition			
Program - CARTA Architecture (M.)	Arch)								
номе					Report Status Data is refreshed overnight				
PROGRAM INFORMATION	^			Reporting Period	Reporting Period				
Program Information	RTA Arc	hitecture (M.A	(rch)	2019 - 2020	2020 - 2021	2021 - 2022	2022 - 2023	2023 - 2024	
Personnel						-			
STUDENT LEARNING OUTCOMES	~ utcomes	Reporting Period	Results & A	nalysis Use of Results	Follow-Ups to F		plete 🛑 = Not Req		
PROGRAM OUTCOMES	v	Reporting renou	Nesaris & A		Years' Use of I		ious Years' Use of R		
REPORTS		2019 - 2020			-		-		
REPORTS		2020 - 2021							
DOCUMENT LIBRARY		2021 - 2022		-	-		-		

The Program Information tab is comprised of two sub tabs: Program Information and Personnel.

Nuventive Solutions					Nuventive Improvemer
Program - CARTA Architecture (M.Arch	)				
НОМЕ		. Impro	ve Analytics	S	Report Status
PROGRAM INFORMATION	^		5		Data is refreshed overnight
Program Information		RTA Arch	Reporting Period 2019 - 2020 2		
Personnel					
STUDENT LEARNING OUTCOMES	~	utcomes	Reporting Period	Results & Ar	alysis Use of Results Fo
PROGRAM OUTCOMES	~				
PEROPTO			2019 - 2020		-
REPORTS			2020 - 2021		
DOCUMENT LIBRARY			2021 - 2022		-

## **Program Information**

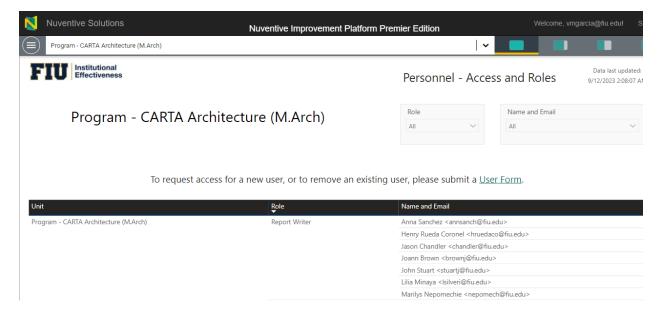
The Unit Information sub tab will display the unit's mission statement, college, department, program type, modality, and CIP code.

Nuventive Solutions	Nuventive Improvement Platform Premier Edil	tion
Program - CARTA Architecture (M.Arch)		<b>~</b>
PROGRAM INFORMATION > Program Information		
		View All
Program Information	Last Modified: 03/24/2023, N. Support	
As part of FIU, a "top public research university," the Architect <b>College / School</b> College of Communication, Architecture, and the Arts <b>Department</b> Architecture	ure department is dedicated to educating future generations of ethical professionals, creative designers and informed citizens.	
Program Type		
Degree - Graduate		
Modality		
Face-To-Face		
CIP Code		
4.0201		

This is a read-only section. If changes are needed, please email us at assess@fiu.edu.

#### Personnel

The Personnel sub tab will display all individuals who have access to the report, along with their corresponding role. This is a read-only section. Follow the instructions above the table to request new user access and/or to remove a current user.



## Section 6: Student Learning Outcomes

To view Student Learning Outcomes, click on the hamburger menu icon at the top left of the page. This is the tab used to enter data for Student Learning Outcomes.

Nuventive Solutions			Nuv	/entiv	e Improvem	ent Plat
Program - CARTA Architecture (M.Arch)						
НОМЕ		Analytics		Report Stat		
PROGRAM INFORMATION	~			Data is refreshed overnigh Reporting Period		
STUDENT LEARNING OUTCOMES	^	ure (M.Arch)			2019 - 2020	2020 - 2
SLO Assessment Plan & Results						🔵 = Iten
SLO Review & Feedback		rting Period	Results & Ar	nalysis	Use of Results	Follow Years
PROGRAM OUTCOMES	~	- 2020			-	
		- 2021				
REPORTS		- 2022			-	
DOCUMENT LIBRARY		2023 - 2024 	•			

The Student Learning Outcomes section is comprised of two sub tabs: SLO Assessment Plan & Results and SLO Review & Feedback.

Nuventive Solutions			Nuv	/entiv	e Improveme	ent Plat
Program - CARTA Architecture (M.	Arch)					
НОМЕ		Analytics		Report Status		
PROGRAM INFORMATION	~			Reporting Period		
STUDENT LEARNING OUTCOMES	^	ure (M.Arch)			2019 - 2020	2020 - 2
SLO Assessment Plan & Results						🔵 = Iten
SLO Review & Feedback		rting Period	Results & An	alysis	Use of Results	Follow Years
PROGRAM OUTCOMES	~	- 2020			-	
		- 2021	•			
REPORTS	REPORTS				-	
DOCUMENT LIBRARY		- 2023 - 2024 -	•			

## SLO Assessment Plan & Results

#### This is the subtab used to enter data.

#### Outcomes

This area displays the **outcomes** for the program (both active and archived) in a "card" format, with one outcome displayed per card.

II Knowledge Acquisition	W. Wilson 10/23/20	:
Student Learning Outcome Graduates will understand the architectural design process.		
SLO Status Active		
Communication Skills	W. Wilson 1/12/21	:
Student Learning Outcome Graduates will use appropriate verbal and graphic techniques to present work.		
SLO Status Active		

Each card is used to navigate to the Assessment Method and Analysis & Results components of the outcome. To add/remove/edit outcomes, follow the instructions on the yellow informational box at the top, or email us at <u>assess@fiu.edu</u> for assistance.

Nuventive Solutions	Nuventive Improvement Platform Premier Edition		
Program - CARTA Architecture (M.Arch)	<b>~</b>		
STUDENT LEARNING OUTCOMES > SLO Assessment Plan & Results			
Grad Program SLO Assessment		Ð	:
SLO Status View All		Show 5 Of	
To change and/or edit Student Learning Outcomes (SLOs): (1) <u>Download this ter</u> <u>Assessment Plan Portal</u> . For assistance, please email <u>assess@fu.edu</u> .	<u>nplate</u> and (2) upload completed template, along with any required documentation (e.g., rubrics) to	our	×
II Knowledge Acquisition	W. Wilson 10/2	3/20	:
Student Learning Outcome Graduates will understand the architectural design process. SLO Status Active			

To change which outcomes are shown (e.g., to only see active outcomes), use the filter at the top.

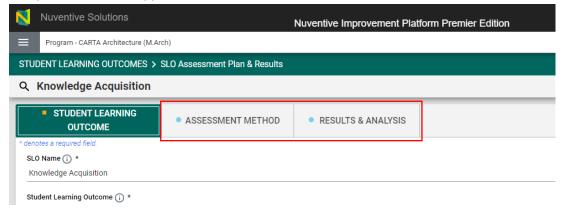
N	Nuventive Solutions	Nuventive Imp						
	Program - CARTA Architecture (M.Arch)							
STUD	STUDENT LEARNING OUTCOMES > SLO Assessment Plan & Results							
Grad	Grad Program SLO Assessment							
-	∠o Status View All							

To view additional outcome details (e.g., start/end dates, alignments, etc.), double-click on the outcome's card.

N	Nuventive Solutions		Nuventive Improvement Pla	tform Premier Edition
≡	Program - CARTA Architecture (M.Arch	)		
STUE	DENT LEARNING OUTCOMES > SI	O Assessment Plan & Results		
Q	Knowledge Acquisition			
	STUDENT LEARNING OUTCOME	ASSESSMENT METHOD	RESULTS & ANALYSIS	
	tes a required field.			
	Name (j) * owledge Acquisition			
	omedge nequilition			
Stu	dent Learning Outcome () *			
Gr	aduates will understand the architectu	ıral design process.		
Cor	npetency Categories (i) *			
	ontent Knowledge and Skills (including	Technology) ×	~	
Sub	-competency (j)	·	<b>~</b>	
SLC	Start Date *			
06	/01/2010			
SLC	End Date *			
05	/31/2030			
SLC	Status (j) *			
Ac	tive	!·	~	

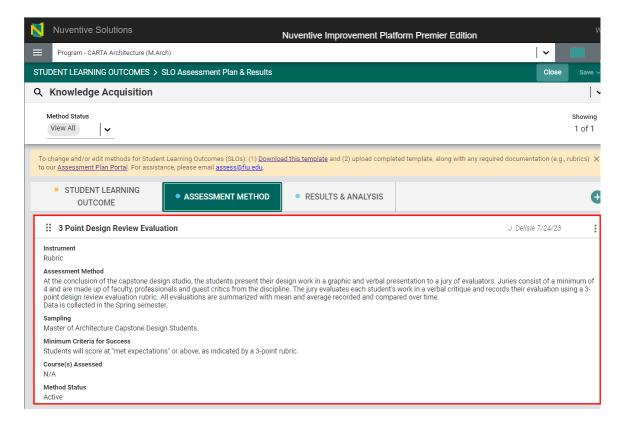
This is a read-only section. To make changes, follow the instructions in the yellow informational box or email us at <u>assess@fiu.edu</u>.

After double-clicking on the outcome card, the navigation to the Assessment Method and Results & Analysis sections will appear.



#### Assessment Method

The Assessment Method section displays the components of the assessment method established for the outcome (e.g., sampling strategy, minimum criteria for success, etc.).



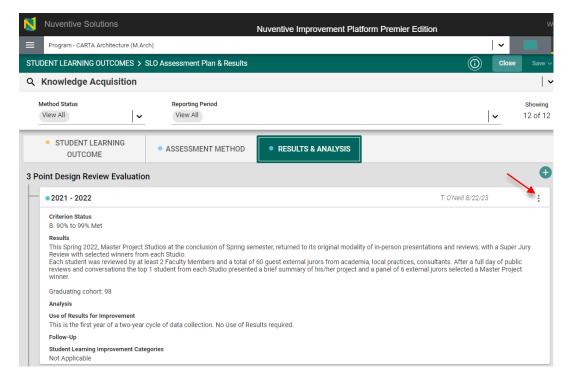
This is a read-only section. To make changes, follow the instructions in the yellow informational box or email us at <u>assess@fiu.edu</u> for assistance.

#### **Results & Analysis**

The Results & Analysis section is where data per reporting period can be found and where additional data are entered. The outcome is displayed at the top, and filters for Method Status and Reporting Period are available.

N	Nuventive Solutions		Nuventive Improvement Platform Premier Edition	
=	Program - CARTA Architecture (M.Arc	ch)		~
ST	JDENT LEARNING OUTCOMES > \$	SLO Assessment Plan & Results		Close Save v
٩	Knowledge Acquisition			•
	Method Status View All	Reporting Per View All	od 🗸	showing 12 of 12
If	portant: BEFORE entering new results, p the card: 1. Has a Use of Result (UoR) complete 2. Is missing the Follow-up (which disp hen open the card and enter a Follow-up	d, and plays under the UoR section)		×
	<ul> <li>STUDENT LEARNING OUTCOME</li> </ul>	ASSESSMENT METHOD	RESULTS & ANALYSIS	
3 F	oint Design Review Evaluation	n		Ð
-	• 2021 - 2022		T. O Neill 8/22/23	:
	Each student was reviewed by at a brief summary of his/her project Graduating cohort: 98 Analysis Use of Results for Improvement	Studios at the conclusion of Spring see east 2 Faculty Members and a total of and a panel of 6 external juriors select cycle of data collection. No Use of Res		tudio presented
	Follow-Up Student Learning Improvement Cate Not Applicable	gories		

To edit existing data, click on the three vertical dots on the right side of the page or double-click the card.



To enter data for a new reporting period, click on the plus sign on the right.

N	Nuventive Solutions		Nuventive Improvement Platform Premier	Edition	w
≡	Program - CARTA Architecture (M.Ar	rch)		<b>~</b>	
STUE	DENT LEARNING OUTCOMES >	SLO Assessment Plan & Results		(i) Close	Save 🗸
Q	Knowledge Acquisition				~
	View All	Reporting Period View All		<b>~</b>	Showing 12 of 12
	<ul> <li>STUDENT LEARNING OUTCOME</li> </ul>	ASSESSMENT METHOD	RESULTS & ANALYSIS	~	
	int Design Review Evaluatio 2021 - 2022 Criterion Status			T. O'Neill 8/22/23	:
	Review with selected winners fror Each student was reviewed by at	m each Studio. least 2 Faculty Members and a total o	emester, returned to its original modality of in-person pre of 60 guest external jurors from academia, local practice ed a brief summary of his/her project and a panel of 6 ex	s, consultants. After a full day of publ	lic
	Graduating cohort: 98				
	Analysis				
	Use of Results for Improvement This is the first year of a two-year	cycle of data collection. No Use of Re	esults required.		
	Follow-Up				
	Student Learning Improvement Cate Not Applicable	egories			

#### Results

When adding new results, the below fields will generate. All required fields are marked with an asterisk. The light green box at the top can be used to ensure data are being provided for the correct method. **Results for all core courses are due annually.** 

Knowledge Acquisition	
Student Learning Outcome: Graduates will understand the architectural design Assessment Method: At the conclusion of the capstone design studio, the stuc consist of a minimum of 4 and are made up of faculty, professionals and guest a 3-point design review evaluation rubric. All evaluations are summarized with m Data is collected in the Spring semester. Minimum Criteria for Success: Students will score at "met expectations" or ab	dents present their design work in a graphic and verbal presentation to a jury of evaluators. Juries t critics from the discipline. The jury evaluates each student's work in a verbal critique and records their evaluation usir mean and average recorded and compared over time.
RESULTS & ANALYSIS	
* denotes a required field.	
Results Date *	
08/30/2023	
Reporting Period ① * Criterion Status ① *	<ul> <li>▼</li> </ul>
Number of Students Assessed	
Number of Students Who Met the Minimum Criteria for Success	
Results (j) *	
Analysis (j)	

- *Results Date*: Date when Results were entered. Field populates automatically.
- *Reporting Period*: Academic or Fiscal Year of when data were collected.
- Semester Assessed: Semester(s) in which data were collected.
- *Criterion Status*: Percentage range by which outcome was met, based on minimum criteria for success established.
- Number of Students Assessed: Number of students in the sample size.
- *Number of Students Who Met the Minimum Criteria for Success*: Number of students, from those sampled, that met the established minimum criteria.
- *Results*: Data based on established method
- Analysis: Insights on data collected (e.g., trend analysis across multiple years).
- *Results Documents*: Documents to support the results provided (e.g., completed rubrics).
- Tables & Charts: Images, tables, etc., that display, or further support, results provided.

**QUICK TIP:** Use the light green box at the top to ensure data are being entered for the correct outcome and method and to look at the previously-established minimum criteria for success.

#### Knowledge Acquisition

Student Learning Outcome: Graduates will understand the architectural design process. Assessment Method: At the conclusion of the capstone design studio, the students present their design work in a graphic and verbal presentation to a jury of evaluators. Juries consist of a minimum of 4 and are made up of faculty, professionals and guest critics from the discipline. The jury evaluates each student's work in a verbal critique and records their evaluation using a 3-point design review evaluation rubric. All evaluations are summarized with mean and average recorded and compared over time. Data is collected in the Spring semester. Minimum Criteria for Success: Students will score at "met expectations" or above, as indicated by a 3-point rubric.

#### Use of Results

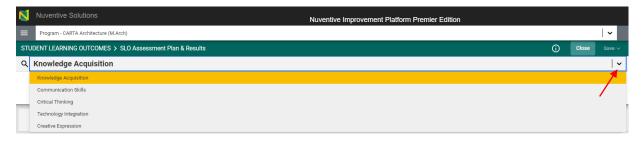
Underneath the Results area will be Use of Results. These are the improvement action(s) that will be implemented (i.e., the plan) the following year. Use of Results are due at the end of the two-year cycle (i.e., the second year of the cycle). If data are being entered for the first year of the cycle, please leave Use of Results blank.

USE OF RESULTS	<b>i</b>	
Use of Results Dat	te	
Use of Results for	Improvement (j)	
Student Learning I	Improvement Categories	

Once Results and Use of Results (if applicable) are entered, click on Save at the top right.

N	Nuventive Solutions Nuventive Improvement Platform Premier Edition			
	Program - CARTA Architecture (M.Arch)			~
STU	TUDENT LEARNING OUTCOMES > SLO Assessment Plan & Results	Ū	Close	Save ~
Kno	Inowledge Acquisition			×
Ass and Data Mini	Student Learning Outcome: Graduates will understand the architectural design process. Assessment Method: At the conclusion of the capstone design studio, the students present their design work in a graphic and verbal presentation to a jury of evaluators. Juries consist of a minimum o and guest critics from the discipline: The Jury evaluates each student's work in a verbal critical and records their evaluation using a 3-point design review evaluation rubric. All evaluations are summarize Data is collected in the Spring semester. Minimum Criteria for Success: Students will score at "met expectations" or above, as indicated by a 3-point rubric. RESULTS & ANALYSIS	4 and are made up of faculty, professionals d with mean and average recorded and comp		Details <u>↑</u> ne.
Re: 08 Rej	denotes a required field Results Date * 08/30/2023 Reporting Period ① * 2022-2023			*

**QUICK TIP:** To switch outcomes (i.e., to enter data for a different outcome), click on the drop-down menu on the right.



#### Follow-Up

Underneath the Results section will be Follow-Ups. Follow-Ups is the "closing the loop" section where it is discussed whether Use of Results submitted the previous year were implemented and evidence of implementation are provided.

FOLLOW-UP		
Follow-ups and evidence are provided one year after Use of Results are entered. to enter the Follow-up and Evidence.	Only complete this section if the above Use of Results is what was submitted last year. If this is not the case, please go back to the previous reporting period	bd
Follow-Up & Evidence Date		
Follow-Up 🕥		
Follow-Up Evidence Documents		
Document Name	Document Description	Ð

NOTE: As Follow-Ups are provided one year *after* the Use of Results are submitted, use the Results card of the previous reporting period to submit Follow-Ups (i.e., Edit the card of the previous reporting period by clicking on the three vertical dots and scroll down to complete the Follow-Up section). This means that:

- 1st year of the cycle: A new Results entry is created AND the previous year's card is edited to enter Follow-up and evidence.
- 2<sup>nd</sup> year of the cycle: A new Results entry is created that includes Results AND Use of Results

## **Right-Side Panel Documents**

The right-side panel of the SLO Assessment Plans & Results section contains links to three documents:

- 1. *SLO Assessment Template*: Use this template to change outcomes and/or methods.
- 2. *SLO Assessment Plan*: Report showing all outcomes and methods for the unit. Filter for Outcome Status is available.
- 3. *SLO Assessment Report*: Report showing the complete assessment report for the unit (outcomes, methods, results, etc.,). Filters for Outcome Status and Reporting Period are available.

#### SLO Review and Feedback

This section displays scores obtained on the Metric of Assessment Performance (MAP) as well as feedback provided by the Institutional Effectiveness (IE) team on the assessment report, per reporting period. To view the report with the feedback provided, click on the three vertical dots on the right.

Nuventive Solutions	Nuventive Improvement Platform Premier Edition	
Program - Sample (Undergraduate)		~
STUDENT LEARNING OUTCOMES > SLO Review and Feedback		
And demis Vaca	Academic Year	
Academic Year	View All	•
2023 - 2024     Last Modified: 05/09/2023, E. Sanabria       Reviewer Name(s)       Paul Assessment       Review Date       04/26/2024		× -

## **Right-Side Panel Documents**

The right-side panel of the Review and Feedback section contains links to two documents:

- 1. Review/Feedback Rubric: SLOs: Blank Metric of Assessment Performance rubric
- 2. *SLO Review & Feedback*: Report containing scores and feedback from the IE team. Filter is available for Review Year.

## Section 7: Program Outcomes

To view Program Outcomes, click on the hamburger menu icon at the top left of the page. This is the tab used to enter data for Program Outcomes.

Nuventive Solutions			Nuve	entive		ent Platform P	remier E	Edi
Program - CARTA Architecture (M.Arch	1)							
HOME		nalytics	S		port Statu			
PROGRAM INFORMATION	~			Report	ing Period			
STUDENT LEARNING OUTCOMES	~	e (M.Arc	ch)		2019 - 2020	2020 - 2021	2021 - 202	22
PROGRAM OUTCOMES	^	g Period	Results & An	nalvsis	Use of Results	Follow-Ups to P	evious	n Inc
REPORTS						Years' Use of R		Р
DOCUMENT LIBRARY			•		•	•		
		023 024						

The Program Outcomes section is comprised of two sub tabs: PO Assessment Plan & Results and PO Review & Feedback.

Nuventive Solutions			Nuv	entiv	e Improveme	ent Platform
Program - CARTA Architecture (N	1.Arch)					
НОМЕ		Analytics	S		port Stati	
PROGRAM INFORMATION STUDENT LEARNING OUTCOMES				Data is refreshed overnight Reporting Period		
		🗸 ure (M.Arch)		2019 - 2020		2020 - 2021
PROGRAM OUTCOMES	^		L			🔵 = Item Compl
PO Assessment Plan & Results		rting Period	Results & An	alysis	Use of Results	Follow-Ups 1 Years' Use
PO Review & Feedback		- 2020	•		-	-
REPORTS		- 2021 - 2022	•		-	-
DOCUMENT LIBRARY		- 2023 - 2024				

## PO Assessment Plan & Results

#### This is the subtab used to enter data.

#### Outcomes

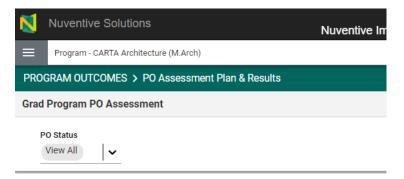
This area displays the **outcomes** for the program (both active and archived) in a "card" format, with one outcome displayed per card.

Graduation	V. Garcia 2/9/21
Program Outcome The Architecture Department will increase the on-time student graduation rate.	
PO Status Active	
Retention	V. Garcia 10/23/20
Image: Constraint of the second se	V. Garcia 10/23/20

Each card is used to navigate to the Assessment Method and Analysis & Results components of the outcome. To add/remove/edit outcomes, follow the instructions on the yellow informational box at the top, or email us at <u>assess@fiu.edu</u> for assistance.

N	Nuventive Solutions Nuventive Improvem	ent Platform Premier Edition		/elcoi
	Program - CARTA Architecture (M.Arch)	~		
PRC	OGRAM OUTCOMES > PO Assessment Plan & Results			
Grad	d Program PO Assessment		Ð	:
	Po Status View All		Showin 3 of 3	
	o change and/or edit Program Outcomes (POs): (1) <u>Download this template</u> and (2) upload completed te <u>seessment Plan Portal</u> . For assistance, please email <u>assess@fiu.edu</u> .	mplate, along with any required documentation (e.g., survey) to our	2	×
-	Graduation	V. Garcia 2/9/	21	:
T	Program Outcome The Architecture Department will increase the on-time student graduation rate. PO Status Active			

To change which outcomes are shown (e.g., to only see active outcomes), use the filter at the top.

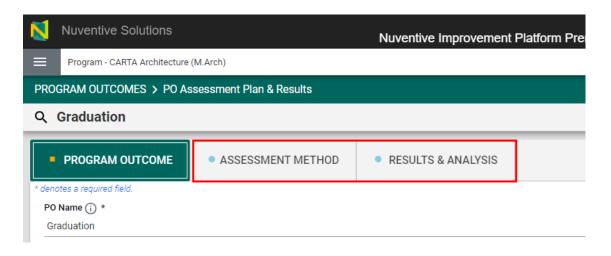


To view additional outcome details (e.g., start/end dates, alignments, etc.), double-click on the outcome's card.

Nuventive Solutions		Nuventive Improvement Platform Premier Edition
Program - CARTA Architecture	(M.Arch)	
PROGRAM OUTCOMES > PO A	ssessment Plan & Results	
Q Graduation		
PROGRAM OUTCOME	ASSESSMENT METHOD	RESULTS & ANALYSIS
* denotes a required field.		
PO Name (j) * Graduation		
Program Outcome ( ) *		
The Architecture Department wil	increase the on-time student graduation	on rate.
Strategic Priorities (i)		
Learner Success ×		
Goal 👔		
Graduation ×		~
PO Start Date *		
06/01/2010		
PO End Date *		
05/31/2030		
PO Status *		
Active		<b>∼</b>
		<u> </u>

This is a read-only section. To make changes, follow the instructions in the yellow informational box or email us at <u>assess@fiu.edu</u>.

After double-clicking on the outcome card, the navigation to the Assessment Method and Results & Analysis sections will appear.



#### Assessment Method

The Assessment Method section displays the components of the assessment method established for the outcome (e.g., sampling strategy, minimum criteria for success, etc.).

Nuventive Solutions	Nuventive Improvement	Platform Premier Edition		Weld
Program - CARTA Architecture (M.Arch)			~	
PROGRAM OUTCOMES > PO Assessment Plan & Results		Û	Close	
Q Graduation				<b>~</b>
Method Status View All				Showing 1 of 1
PROGRAM OUTCOME     ASSESSMENT METHOD	RESULTS & ANALYSIS			Ð
# Tracking Graduation Rate		L. Ruiz	7/24/23	:
Assessment Instrument Database Assessment Method				
Using the AIM dashboards, faculty will review 6-year graduation data. Sampling Graduating Class				
Minimum Criteria for Success On-time graduation rate (6 years) will be above 50%.				
Method Status Active				

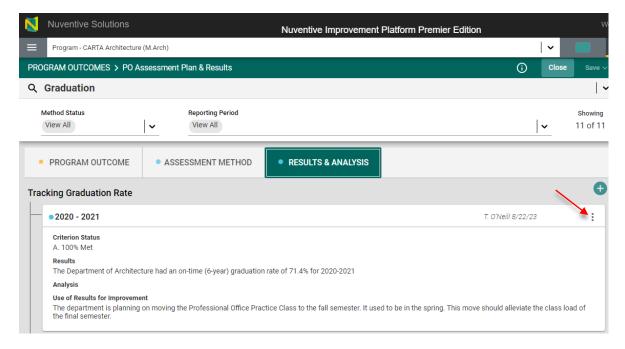
This is a read-only section. To make changes, follow the instructions in the yellow informational box or email us at <u>assess@fiu.edu</u> for assistance.

#### **Results & Analysis**

The Results & Analysis section is where data per reporting period can be found and where additional data are entered. The outcome is displayed at the top, and filters for Method Status and Reporting Period are available.

		Nuventive Improvement Platform Premier Edition	
Program - CARTA Architectur	re (M.Arch)	<b>v</b>	
OGRAM OUTCOMES > PO A	Assessment Plan & Results	() Close	
Graduation			
Method Status View All	Reporting Period     View All		Showi 11 Of
PROGRAM OUTCOME	ASSESSMENT METHOD	RESULTS & ANALYSIS	
cking Graduation Rate			
		T. O'Neill 8/22/23	
• 2020 - 2021			:
• 2020 - 2021 Criterion Status A. 100% Met			:
Criterion Status A. 100% Met Results	ecture had an on-time (6-year) graduati	on rate of 71.4% for 2020-2021	
Criterion Status A. 100% Met Results	ecture had an on-time (6-year) graduati	ion rate of 71.4% for 2020-2021	

To edit existing data, click on the three vertical dots on the right side of the page or double-click the card.



#### To enter data for a new reporting period, click on the plus sign on the right.

Nuventive Solutions		Nuventive Improvement Platform Premier Edition	
Program - CARTA Architecture (M.Arch)			~
Rogram Outcomes > Po Assessmen	t Plan & Results	Ū	Close Save
Graduation			
View All	Reporting Period View All		Showing
PROGRAM OUTCOME     Ass	SESSMENT METHOD	RESULTS & ANALYSIS	
eacking Graduation Rate		T. O'Neill 8/22/23	:
Criterion Status A. 100% Met			
Results The Department of Architecture had an	on-time (6-year) graduation	n rate of 71.4% for 2020-2021	
Analysis			
Use of Results for Improvement The department is planning on moving the final semester.	the Professional Office Pra	ctice Class to the fall semester. It used to be in the spring. This move should alleviate the	class load of

#### Results

When adding new results, the below fields will generate. All required fields are marked with an asterisk. The light green box at the top can be used to ensure data are being provided for the correct method. **Results for all core courses are due annually.** 

Graduation		
Program Outcome: The Architecture Department will increase the on-time Assessment Method: Using the AIM dashboards, faculty will review 6-year Minimum Criteria for Success: On-time graduation rate (6 years) will be ab RESULTS & ANALYSIS	r graduation data.	Hide Details 亣
* denotes a required field.		
Results Date *		
09/13/2023		
Reporting Period (;) *		
	<b> </b> ▼	
Results (j) *		
Analysis 访		
Results Documents		
Document Name	Document Description	Ð

- *Results Date*: Date when Results were entered. Field populates automatically.
- *Reporting Period*: Academic or Fiscal Year of when data were collected.
- Semester Assessed: Semester(s) in which data were collected.
- *Criterion Status*: Percentage range by which outcome was met, based on minimum criteria for success established.
- *Results*: Data based on established method
- Analysis: Insights on data collected (e.g., trend analysis across multiple years).
- *Results Documents*: Documents to support the results provided (e.g., completed rubrics).
- *Tables & Charts*: Images, tables, etc., that display, or further support, results provided.

**QUICK TIP:** Use the light green box at the top to ensure data are being entered for the correct outcome and method and to look at the previously-established minimum criteria for success.

#### Graduation

Program Outcome: The Architecture Department will increase the on-time student graduation rate. Assessment Method: Using the AIM dashboards, faculty will review 6-year graduation data. Minimum Criteria for Success: On-time graduation rate (6 years) will be above 50%.

Hide Details 🚹

#### Use of Results


Underneath the Results area will be Use of Results. These are the improvement action(s) that will be implemented (i.e., the plan) the following year. Use of Results are due at the end of the two-year cycle (i.e., the second year of the cycle). If data are being entered for the first year of the cycle, please leave Use of Results blank.

USE OF RESULTS (i)			
Use of Results Date			
Use of Results for Improvement ()			
Program Outcomes Improvement Cate	gories	<b>v</b>	

Once Results and Use of Results (if applicable) are entered, click on Save at the top right.

N	Nuventive Solutions	Nuventive Improvement Platform Premier Edition				Velco
	Program - CARTA Architecture (M.Arch)			~		
PRO	GRAM OUTCOMES > PO Assessment Plan & Results		i	Close	Save ~	
Grad	luation			1		
Asse Minii	ram Outcome: The Architecture Department will increase the on- ssment Method: Using the AIM dashboards, faculty will review 6- num Criteria for Success: On-time graduation rate (6 years) will t	year graduation data.		Hide (	Details ↑	
* deno	tes a required field.					-
Res	ults Date *					
09	/13/2023					I.
Rep	orting Period (j) *					
20	22 - 2023					

**QUICK TIP:** To switch outcomes (i.e., to enter data for a different outcome), click on the drop-down menu on the right.



#### Follow-Up

Underneath the Results section will be Follow-Ups. Follow-Ups is the "closing the loop" section where it is discussed whether Use of Results submitted the previous year were implemented and evidence of implementation are provided.

FOLLOW-UP (i)		
Follow-Up & Evidence Date		
Follow-Up 访		
Follow-Up Evidence Documents		
Document Name	Document Description	•
There are no documents attached		
There are no documents attached		

NOTE: As Follow-Ups are provided one year *after* the Use of Results are submitted, use the Results card of the previous reporting period to submit Follow-Ups (i.e., Edit the card of the previous reporting period by clicking on the three vertical dots and scroll down to complete the Follow-Up section). This means that:

- 1st year of the cycle: A new Results entry is created AND the previous year's card is edited to enter Follow-up and evidence.
- 2<sup>nd</sup> year of the cycle: A new Results entry is created that includes Results AND Use of Results

#### Right-Side Panel Documents

The right-side panel of the SLO Assessment Plans & Results section contains links to three documents:

- Standard PO Dashboard Data: Dashboard with annual data on program metrics aligned to the University's Plan -- For a guide on how to use this dashboard go to: <u>https://assessment.fiu.edu/report-portal/help/standard-po-dashboard-key.pdf</u>.
- 2. *PO Assessment Template*: Use this template to change outcomes and/or methods.
- 3. *PO Assessment Plan*: Report showing all outcomes and methods for the unit. Filter for Outcome Status is available.
- 4. *PO Assessment Report*: Report showing the complete assessment report for the unit (outcomes, methods, results, etc.,). Filters for Outcome Status and Reporting Period are available.

#### PO Review and Feedback

This section displays scores obtained on the Metric of Assessment Performance (MAP) as well as feedback provided by the Institutional Effectiveness (IE) team on the assessment report, per reporting period. To view the report with the feedback provided, click on the three vertical dots on the right.

N	Nuventive Solutions	Nuventive Improvement Platform Premier Edition			
	Program - Sample (Undergraduate)		~		
PRO	DGRAM OUTCOMES > PO Review	v & Feedback			
Aca	demic Year	Academic Year View All		~	Ð
[	2023 - 2024	Last Modified: 04/26/2023, N. Support			
	Reviewer Name(s) H. Belafonte				
	Review Date 04/12/2023				

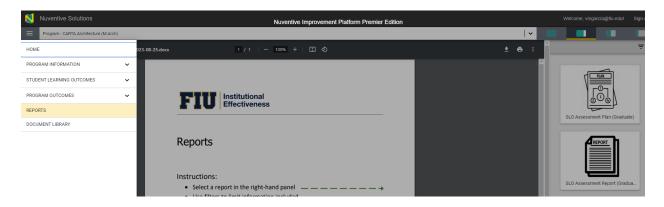
## Right-Side Panel Documents

The right-side panel of the Review and Feedback section contains links to two documents:

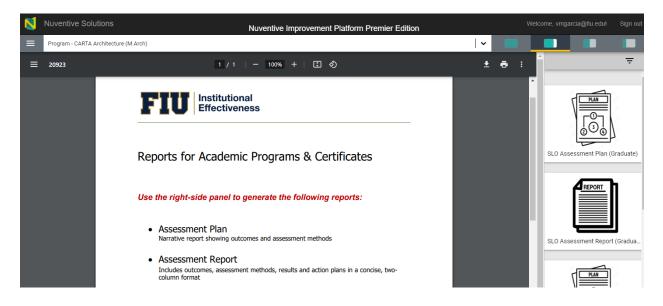
- 1. *PO Review & Feedback*: Report containing scores and feedback from the IE team. Filter is available for Review Year.
- 2. Review/Feedback Rubric: POs: Blank Metric of Assessment Performance rubric

## Section 8: Reports

The Reports section allows the creation of reports for the unit.



The document displayed explains the types of reports available to generate.



## **Right-Side Panel Documents**

The right-side panel of the Review and Feedback section contains links to two documents:

- 1. *SLO Assessment Plan*: Report showing all outcomes and methods for the program. Filter for Outcome Status is available.
- 2. *SLO Assessment Report*: Report showing the complete assessment report for the program (outcomes, methods, results, etc.,). Filters for Outcome Status and Reporting Period are available.
- 3. *PO Assessment Plan*: Report showing all outcomes and methods for the unit. Filter for Outcome Status is available.
- 4. *PO Assessment Report*: Report showing the complete assessment report for the unit (outcomes, methods, results, etc.,). Filters for Outcome Status and Reporting Period are available.
- 5. *SLO & PO Assessment Report*: Complete SLO and PO report combined (outcomes, methods, results, and improvement actions).

## Section 9: Document Library

The Document Library section houses all documents uploaded onto the report (e.g., evidence documents).

Nuventive Solutions		Nuventive Improvement Platform Premier Edition
Program - CARTA Architecture (M.A	Arch)	<b>~</b>
HOME		
PROGRAM INFORMATION	~	ch)
STUDENT LEARNING OUTCOMES	~	
PROGRAM OUTCOMES	~	
REPORTS		PO (M.Arch)
DOCUMENT LIBRARY		

## Folders can be created to maintain files organized.

<b>N</b>	ventive Solutions Nuventive Improvement Platform Premier Edition				Sign
≡	Program - CARTA Architecture (M.Arch)	<b>↓</b> ■			
DOC	UMENT LIBRARY				
Ho	me > Program - CARTA Architecture (M.Arch)				:
	2010-2011 Results :		1		
	C 2010-2012 Final Reports				
	Program - CARTA Architecture PO (M.Arch)				